

DORVAL CONVICTIONS

PROSPECTUS UCITS governed by Directive 2009/65/EC Correct as at 30 September 2023



I. GENERAL FEATURES

1. Form of the UCITS

French Mutual Fund (FCP)

2. Nome

Dorval Convictions (the "Fund")

3. Legal form and member state in which the UCITS was established

French Mutual Fund (FCP) established in France and governed by European Directive 2009/65/EC.

4. Inception date and expected term

The Fund was approved on 27 December 2007 by the French Financial Markets Authority (AMF). It was created on 31 December 2007 for a term of 99 years (ninety-nine years).

5. Fund overview

Unit	Features					
	ISIN code	Distribution of income	Base currency	Target subscribers	Minimum subscription amount	Minimum subsequent subscription
R (C) units	FR0010557967	Accumulation	EUR	All subscribers	One thousandth of a unit	In thousandths of a unit
l (C) units	FR0010565457	Accumulation	EUR	Strictly reserved for institutional investors or eligible counterparties defined by the Management Company	€500,000	ln thousandths of a unit
N (C) units	FR0013299187	Accumulation	EUR	 Subscriptions of this unit are reserved for investors subscribing via distributors or intermediaries: subject to national legislation prohibiting any retrocession to distributors (e.g. in the United Kingdom or the Netherlands) or providing: an independent advisory service as defined by the European MiFID II regulation individual portfolio management services under mandate. 	One thousandth of a unit	In thousandths of a unit
Q (C) units	FR0013392222	Accumulation	EUR	Reserved for Dorval AM funds or Dorval AM employees	One thousandth of a unit	In thousandths of a unit

6. Address from which the Fund's regulations, the latest annual and interim reports and the breakdown of its assets can be obtained

The latest annual and interim reports, the Fund's regulations and the breakdown of its assets will be sent to unitholders within eight working days of receipt of a written request to:

Dorval Asset Management

1 rue de Gramont, 75002 Paris, France Tel.: +33 (0) 1 44 69 90 44 Fax: +33 (0) 1 42 94 18 37

Email: <u>Informations@dorval-am.com</u>



The prospectus and the KIID (Key Investor Information Document) are also available at www.dorval-am.com

II. ADMINISTRATIVE AGENTS

1. Management Company

Dorval Asset Management, a French public limited company (société anonyme), 1 rue de Gramont, 75002 Paris, France, approved by the French Financial Markets Authority (AMF) on 14 June 1993 under the number 93-08.

2. Depositories and custodians

The depositary is CACEIS Bank, a French public limited company (société anonyme), 89-91 rue Gabriel Péri, 92120 Montrouge, France, and a credit institution approved by the CECEI (now ACPR) on 1 April 2005.

As set out in the applicable Regulations, the depositary's duties include custody of the assets, verifying that the Management Company's decisions are lawful and monitoring fund cash flows.

The depositary is independent of the Management Company.

The description of the delegated custodial duties, the list of custodians and sub-custodians of CACEIS Bank and information relating to conflicts of interest that may result from these delegations are available on the CACEIS website at <u>www.caceis.com</u>.

Updated information is available to investors upon request.

Supervision and management of conflicts of interest: potential conflicts of interest may be identified, in particular in the event that the Management Company has commercial relations with Caceis Bank other than those arising from its role as depositary. In order to manage these situations, the Management Company has set up and regularly updates a conflict of interest management policy designed to prevent the conflicts of interest that may arise from these commercial relations. The aim of this policy is to identify and analyse potential conflict of interest situations and to manage and monitor these situations.

3. Statutory auditor

KPMG Audit, 2 avenue Gambetta, CS 60055, 92066 Paris La Défense, France.

4. Marketing agents

Dorval Asset Management, a French public limited company (société anonyme), 1 rue de Gramont, 75002 Paris, France.

Natixis Investment Managers, a French public limited company (société anonyme), 43 avenue Pierre Mendès France, 75013 Paris, France.

The Fund's units are listed on Euroclear. Accordingly, some marketing agents may not be appointed by or known to the Management Company.

5. Party responsible for accounting and administrative management

CACEIS Fund Administration, a French public limited company (société anonyme), 89-91 rue Gabriel Péri, 92120 Montrouge, France.

The main duties of the party responsible for accounting is to provide, in France and abroad, services to support the management of financial assets, in particular the valuation and administrative and accounting management of the financial portfolios.

As such, Caceis Fund Administration has been appointed by the Management Company as delegated administrative and accounting manager for the valuation and accounting of the Fund. Caceis Fund Administration is responsible for valuing the assets, establishing the net asset value of the Fund and for the interim reports.

The Management Company has not identified any conflicts of interest that may arise from such arrangements.



6. Clearing house

CACEIS Bank, a French public limited company (société anonyme), 89-91 rue Gabriel Péri, 92120 Montrouge, France.

The depositary is also responsible for the UCITS' liability accounting on behalf of the Management Company, which includes the clearing of unit subscription and redemption orders and managing the Fund's unit issue account.

III. OPERATING AND MANAGEMENT PROCEDURES

1. General characteristics

a. Characteristics of units

ISIN codes:

- R units: FR0010557967
- I units: FR0010565457
- N units: FR0013299187
- Q units: FR0013392222

b. Rights associated with the share class

Rights associated with the unit class: each unitholder has co-ownership rights to the Fund's assets, proportional to the number of units held.

c. Liability accounting

Liability accounting is provided by the depositary, CACEIS Bank. The units are administered by Euroclear France.

d. Voting rights

As this is a French Mutual Fund (FCP), no voting rights are attached to the units; decisions are taken by the Management Company.

e. Type of unit

Units are issued to unitholders.

f. Possible fractions of units

Subscriptions and redemptions are permitted from the first thousandth of a unit.

g. Financial year-end

The financial year ends on the day of the last net asset value of the month of December.

h. Information on tax arrangements

The Fund, by its nature, is not subject to taxation. However, unitholders may be taxed on any income distributed by the Fund or when they sell Fund units. The tax regime applicable to amounts distributed by the Fund or unrealised or realised capital gains or losses will depend on the individual investor's tax situation, residence for tax purposes and/or the investment jurisdiction of the Fund.



Any investor who has questions about their tax situation should consult a financial advisor or a professional investment consultant. Some income distributed by the Fund to unitholders residing outside France may be subject to withholding tax in France.

2. Specific provisions

a. ISIN codes

- R units: FR0010557967
- I units: FR0010565457
- N units: FR0013299187
- Q units: FR0013392222

b. Management objective

The management objective is to outperform the benchmark index (50% composed of the compounded €STR (Bloomberg code: OISESTR Index) and 50% of the EURO STOXX 50 NR (EUR) calculated with net dividends reinvested (Bloomberg code: SX5T)) over the minimum three-year investment period, based on a flexible allocation between the equity and fixed-income markets and an environmental, social and governance (ESG) opportunities and risks approach. The Fund is managed on a fully discretionary basis.

c. Benchmark index

50% of the compounded €STR index (Bloomberg code: OISESTR Index) and 50% of the EURO STOXX 50 NR (EUR) index (Bloomberg code: SX5T) calculated with net dividends reinvested.

This benchmark index allows investors to gauge the performance and risk profile they can expect when investing in this Fund. However, the Fund's initial investment universe is not limited to the securities contained in the benchmark index.

Subscribers' attention is drawn to the fact that the composition of the portfolio may differ from that of its benchmark index.

• Reminder regarding these benchmarks:

The €STR (European Short Term Rate) is a new money-market benchmark index, calculated and published by its administrator, the European Central Bank (ECB), which has been gradually replacing another short-term rate, the EONIA, since 2 October 2019.

The \in STR is the market benchmark interbank interest rate in the eurozone.

It is calculated every day using data collected from several European banks.

Further information on the benchmark index is available on its administrator's website at www.ecb.europa.eu

The administrator of the benchmark index is not listed on the register of administrators and benchmark indices held by ESMA, as the ECB is exempt.

EURO STOXX 50 NR (EUR): index containing the 50 stocks that are most representative of listings in the eurozone, including some of the largest market capitalisations. It is calculated with net dividends reinvested. (Bloomberg code: SX5T Index). The index is calculated by Stoxx and is available on its website at www.stoxx.com.

The administrator of the index, Stoxx Ltd (supervisory authority: Federal Financial Supervisory Authority (BaFin) – DEBA) is listed in the register of administrators and benchmarks held by ESMA. Subscribers' attention is drawn to the fact that the composition of the portfolio may differ significantly from that of its benchmark index.



In accordance with Regulation (EU) 2016/1011 of the European Parliament and of the Council of 8 June 2016, the Management Company has a procedure for monitoring the benchmark indices that it uses, wherein the measures to be implemented in the event of a substantial change to an index or of that index no longer being provided, are described.

The benchmark index as defined by Regulation (EU) 2019/2088 Article 2 (22) on sustainabilityrelated disclosures in the financial services sector (the "SFDR") is not intended to be aligned with environmental or social ambitions such as those promoted by the Fund.

d. Investment strategy

Strategies employed

The Fund uses active management within the framework of the Management Company's Socially Responsible Investment (SRI) Policy. The Fund has been awarded the SRI label.

The initial investment universe is made up of European equities, rated on non-financial criteria as per the proprietary approach of Dorval Asset Management. It is broken down into an investment scope (2,263 issuers) and an investable scope (1,781 issuers) after applying our exclusion management and controversy management policies and eliminating issuers whose environmental and/or social and/or governance rating and/or ESG summary rating is below the set minimum. The figures are as at 30/06/2023.

The construction and management of the Fund combine a financial and non-financial approach and are based on:

- 1. A determination of the rate of exposure to French and European equities
- 2. Selection of stocks based on three complementary conviction types:
 - a. Directional conviction, which may involve backing some or all of the assets to directly held benchmark securities and/or to futures (long or short positions)
 - b. Convictions regarding investment themes considered to be promising, i.e. in line with major trends (macro-economic, societal and sustainable development challenges), as well as with the economic situation (valuation of asset classes, market dynamics and sector-related context)
 - c. Convictions regarding securities selected based on their own value

In all three cases, particularly the latter, the stocks held in the portfolio meet the criteria defined by the Management Company, which are set out below

3. An allocation of these stocks in the portfolio, based on a proprietary rating methodology established using these same criteria, also described below

An analysis of the sector and geographical balance, or even the orientation of the "management styles", of the Fund's investments is carried out, although portfolio construction is not supervised. The remainder of the portfolio is invested in money-market products and interest rate products, in order to safeguard capital and reduce overall portfolio volatility.

Investors are reminded that the specific management of sub-funds in the bond and credit markets is not the ultimate purpose of the management objective.

Rating of stocks combines three analyses, each based on a set of criteria:

- 1. A financial analysis
- 2. A non-financial analysis
- 3. An analysis of the "managers/companies" partnership

Each analysis is reviewed at least annually and is updated as necessary based on information and/or events relating to the life of the companies held in the portfolio.

The overall rating resulting from these three analyses is used to select stocks and their weighting in the Fund's portfolio.



The financial analysis

In financial terms, the managers focus their investments on securities whose market price does not, in their view, reflect the growth prospects and true value of the company. As a result, the stock selection methodology is structured around a qualitative and quantitative analysis of past and prospective financial elements, based on the estimates of the management teams using the GARP ("growth at reasonable price") approach.

The main criteria taken into account in the financial analysis are (examples):

- Earnings growth
- The PEG ("price/earnings to growth") ratio of the equity in relation to expected earnings growth
- The company's value in relation to its earnings before interest and taxes (EBIT) and/or its earnings before interest, taxes, depreciation and amortisation (EBITDA)

On the basis of these criteria, a financial rating is assigned to each stock, which allows its relative appreciation within the portfolio. This rating is one of the components of the final rating of each stock held by the Fund.

• The non-financial analysis

Environmental, social and governance (ESG) criteria are directly integrated into the Fund's management process through an ESG rating for each stock in the investment universe.

The ESG rating provides the definition of the eligible investment universe and also serves as a second component of the overall rating of stocks in the construction/management phase of the portfolio.

To carry out these two steps, management teams and financial and non-financial analysts establish an ESG rating for each stock. The ESG rating assigned to each issuer takes into account the challenges that appear to be most significant for the Management Company from among more than 30 ESG challenges, based on a set of qualitative and quantitative indicators. Each challenge is reviewed according to the particularities of the sector, geography and size of capitalisation. The main challenges selected are (non-exhaustive):

- Environmental challenges:
 - Carbon emissions
 - Waste treatment
 - Water scarcity
 - Biodiversity and land management
 - Opportunities in green technologies and renewable energy
- Social challenges:
 - o Work management
 - Employee safety management
 - Human capital management
 - Personal data protection
 - o Product quality
- Governance challenges:
 - Compliance with the basic principles of corporate governance (quality of the Board of Directors – diversity, independence, skills, representation –, alignment of interests with shareholders, capital structure, respect for minority shareholders, quality of financial reporting and accounting)
 - The fight against corruption

The adopted approach is "Best-In-Universe", which consists in favouring companies with the best ratings from a non-financial point of view, irrespective of their sector. As sectors that are generally considered to be the most virtuous will be more represented, this approach may create assumed sector-related biases.



Our methodology is partly based on basic data from external data providers¹. The data is not systematically checked for quality by the Management Company. Our methodology places Governance at the heart of ESG analysis and can therefore minimise certain environmental or social risks/opportunities. The "Governance" pillar represents a minimum of 50% of the ESG score, which is derived from the proprietary SRI methodology of Dorval Asset Management.

The non-financial rating analysis rate is a minimum of 90% in terms of capitalisation of the net assets of the collective investment, excluding cash held on an ancillary basis.

The definition of the investment universe of eligible securities is based on compliance with the following non-financial key principles:

- Exclusion of companies that violate Dorval Asset Management's Exclusion Policy²
- Exclusion of companies with controversial practices (including non-compliance with the UN Global Compact principles) in line with Dorval Asset Management's Controversy Management Policy³
- The exclusion of 20% of the investment universe is guaranteed by the exclusion of the lowest rated companies and those with an eliminatory rating on at least one of the pillars (see below) of the internal methodology developed by Dorval Asset Management

The non-financial rating (between 0 and 100, 100 being the best rating) is established on each of the three pillars; E (environmental challenges), S (social challenges) and G (governance challenges). Issuers with an environmental or social rating of less than 10 or a governance rating of less than 30 are excluded, as are all issuers with an overall non-financial rating of less than 40. The selection of public issuers is based on internal methodology developed by Dorval Asset Management for sovereign issues⁴. Countries in the lowest-ranking quintile are excluded from the initial investment universe.

The 10% of assets (excluding cash) that may not be subject to SRI analysis correspond, on the one hand, to UCIs managed by entities other than Dorval Asset Management and for which there may be a disparity in the ESG/ISR approaches assumed and, on the other hand, to temporarily unrated securities. The Fund may indeed invest in issuers that might, on a temporary basis, not be rated, in particular in the context of an IPO.

The adopted approach must also enable a better result to be obtained than the investment universe of the eligible securities on the following two ESG intensity indicators:

- **Integration of CSR criteria into the remuneration of executives:** the percentage of companies that integrate non-financial criteria into the remuneration of executives, weighted according to the size of the companies within the scope of study.
- Signatories of the UN Global Compact: the percentage of companies that have signed the UN Global Compact, weighted according to the size of the companies within the scope of study.

At the same time, the Fund's non-financial performance will be assessed through the publication of other environmental as well as social and governance indicators such as (evolving and non-exhaustive list):

¹ Detailed information on the data providers used is available in the Dorval Asset Management transparency code available at the following address: https://www.dorval-

am.com/uploads/Sustainable_investment_within_the_meaning_of_Article_2_17_of_the_SFDR_c8131d5b5f.pdf 2 Dorval Asset Management's Exclusion Policy can be found at:

https://www.dorvalam.com/uploads/Sustainable_investment_within_the_meaning_of_Article_2_17_of_the_SFDR_c8131d5b5f.pdf ³ Dorval Asset Management's Controversy Management Policy can be found at:

https://www.dorvalam.com/uploads/Sustainable_investment_within_the_meaning_of_Article_2_17_of_the_SFDR_c8131d5b5f.pdf 4 See section "VI. Taking on board ESG dimensions" of Dorval Asset Management's SRI Policy

⁽https://www.dorvalam.com/uploads/Sustainable_investment_within_the_meaning_of_Article_2_17_of_the_SFDR_c8131d5b5f.pdf)



- ESG rating: a non-financial rating based on the internal methodology developed by 0 Dorval Asset Management.
- Carbon intensity (tCO₂e/\$m of turnover): Quantity in tonnes of Scope 1⁵ and 2⁶ 0 carbon emissions (direct emissions) per million euros of turnover, weighted according to the size of the companies within the scope of study. This indicator does not take into account Scope 37 (indirect emissions).
- Carbon emission reduction objectives: the percentage of companies with a 0 quantitative and explicit objective to reduce their carbon emissions, weighted according to the size of the companies within the scope of study.
- **Promotion of diversity:** the percentage of companies that have implemented actions 0 to develop diversity within their workforce, weighted according to the size of the companies within the scope of study.
- Independence rate of the Board of Directors: the percentage of members of the 0 Board of Directors complying with the MSCI independence criteria, weighted according to the size of the companies within the scope of study.

Analysis of the "managers/companies" partnership

Lastly, the selection of stocks in the portfolio is based on an analysis of the qualitative and quantitative criteria relating to the manager, the management team and the governance bodies. The Management Company has defined four main executive profiles: "the successors", "the fly-ins", "the builders" and "the heirs":

- "Successors": these executives started their career in the company they manage 0 today. In most cases, they have more than 10 years' experience in the company in a management position in an international context.
- "Fly-ins": these executives were given authority during a crisis; they are the heads of a 0
- pool of companies in turnaround situations. " "Builders": genuine niche developers, these executives have the ability to identify one 0 or several long-term growth opportunities.
- "Heirs": these executives have a family link with a "builder" and take on the 0 operational management of the company. They often start out with a poor image, which is not always justified, and are often assisted in their initiatives by an experienced manager.

The assessment method for executives is based on the analysis of their professional experience, their managerial profile and through regular direct contact. The managers assess the executives using five criteria that measure their intrinsic qualities as well as their ability to deliver a growth surplus over time. The criteria are based on two concepts: qualities of a "developer" and qualities of a "manager".

Qualities of a "developer"	Qualities of a "manager"
Business skills/experience and contact network/knowledge of the competitive	Charisma/ability to gain support from others/track record
environment	Ability to deliver/margin culture
Control of growth	Participation in the capital/convergence of interests

The list of assessment criteria for the "developer" and "manager" types is show below:

The "Executives" rating is the third component of the final rating of each stock held by the Fund.

Regulation (EU) 2019/2088 on sustainability-related disclosures in the financial services sector (the "Disclosure Regulation")

Scope 1 emissions are emissions generated directly by the company and its activities

Scope 2 emissions are emissions generated indirectly by the company as a result of its energy consumption

Scope 3 emissions are emissions generated indirectly during the various stages of the product's life cycle (supply, transport, use, end of life, etc.)



As a financial market participant, the Management Company for the UCI is subject to Regulation (EU) 2019/2088 of 27 November 2019 on sustainability-related disclosures in the financial services sector (the "Disclosure Regulation"). This Regulation establishes harmonised rules for financial market participants relating to the transparency of the integration of sustainability risks (Article 6 of the Regulation), negative impacts in terms of sustainability, promotion of environmental or social characteristics in the investment process (Article 8 of the Regulation) and sustainable investment objectives (Article 9 of the Regulation).

This UCI is classified as "Article 8" according to this classification.

 Information about the Management Company's consideration of the principal adverse impacts of investment decisions on sustainability factors

The principal adverse impacts of the Management Company's investment decisions on sustainability factors as defined in Article 7 of Regulation 2019/2088 on sustainability-related disclosures in the financial services sector (the "Disclosure Regulation" or "SFDR"), i.e. environmental, social and employee matters, respect for human rights and anti-corruption and anti-bribery matters, are taken into account.

Moreover, the ESG issues taken into account in the investment process are detailed in the investment policy of this prospectus. Details of the Management Company's ESG commitments can be found in the responsible investment policies available on its website: https://www.dorval-

am.com/uploads/Sustainable_investment_within_the_meaning_of_Article_2_17_of_the_SFDR_c 8131d5b5f.pdf

Details of the pre-contractual information on environmental or social characteristics are available in the appendix.

Regulation (EU) 2020/852 on the establishment of a framework to facilitate sustainable investment, and amending Regulation (EU) 2019/2088 (the "Taxonomy Regulation")

Regulation (EU) 2020/852 – the "Taxonomy Regulation" – establishes the criteria that determine whether an economic activity qualifies as environmentally "sustainable" in the European Union. According to this Regulation, an activity can be considered "sustainable" if it makes a substantial contribution to one of the six environmental objectives established by this Regulation, such as climate change mitigation and adaptation, pollution prevention and control, and the protection and restoration of biodiversity and ecosystems.

In addition, this economic activity must "do no significant harm" (DNSH) to any of the other five objectives of the Taxonomy Regulation. It must also comply with the human and social rights guaranteed under international law (in line with the OECD Guidelines for Multinational Enterprises and the UN Guiding Principles on Business and Human Rights) and with the technical screening criteria established by the European Commission.

The process for selecting the Fund's underlying investments is not based on the EU criteria set out in the Taxonomy Regulation for environmentally sustainable economic activities. However, in the future, Dorval AM's ESG policy may result in the Fund holding investments that meet these criteria and are therefore deemed as "sustainable".

The "do no significant harm" principle, as defined in Regulation (EU) 2020/852, does not apply to the underlying investments of this financial product.

At this stage, the Fund does not commit to invest in a minimum proportion of investments in economic activities that are considered environmentally sustainable within the meaning of the Taxonomy Regulation and that contribute to the environmental objectives of the Taxonomy.



SFDR classification	Minimum proportion of sustainable investments as defined by the	To what extent are environmental ob Taxonomy?		Does this financial product consider principal adverse impacts on	
	SFDR excluding cash and hedging derivatives	Minimum percentage of investments aligned with the EU Taxonomy	sustainability factors?		
Article 8	20%	0%	0%	0%	Yes

Description of assets used

The target allocation is 50% equities and 50% interest rate products, but this may vary according to market conditions and the opportunities that may present themselves to the manager.

Shares or equity securities and similar stocks:

Between 0 and 100% of the Fund's assets may be exposed to equity markets.

- Characteristics of the shares or equity securities held:
 - Stocks traded on regulated markets. .
 - Shares issued almost exclusively by European companies. .
 - Shares in non-European companies and companies from emerging countries in -Eastern Europe, Latin America and Asia will be held on an ancillary basis and will not represent more than 10% of the total assets.
 - Up to 40% of the total assets will be held in shares of companies listed in a . currency other than the euro.
 - Shares from all economic sectors.
 - Shares in small, medium or large caps.
 - Shares purchased by the Fund that are not expressly part of the benchmark index

Any warrants or rights held as a result of transactions affecting the securities in the portfolio are allowed, as the Fund does not intend to acquire such assets directly.

Debt securities and money-market instruments:

Between 0% and 100% of the Fund's assets may be invested in interest rate markets. 0

- Characteristics of interest rate products held:
 - Negotiable debt securities or bonds;
 - The Fund may hold convertible bonds.
- Securities with a minimum Investment Grade rating (BBB-). The Management 0 Company relies on its teams and its own methodology to appraise credit risk. The securities comprising the portfolio must satisfy rating constraints as described below: Standard & Poor's rating or equivalent.
- The modified duration range of the securities held will be between 0 and 6. 0

Investors are reminded that the specific management of sub-funds in the bond and credit markets is not the ultimate purpose of the management objective, and that the interest rate product portion is held to limit overall portfolio volatility.

Shares or units of other UCIs:

The Fund may hold units or shares in UCIs (UCITS or AIFs) or investment funds, subject to a limit of 10% of its assets:



UCITS under French law*	Х
UCITS under European law*	Х
Retail investment funds under French law*	Х
Professional investment funds under French law in compliance with the common law governing cash borrowings (not over 10%), counterparty risk, overall risk (not over 100%) and limiting the reuse of collateral to 100%*	
AIFs under European law or investment funds under foreign law that are the subject of a bilateral agreement between the French Financial Markets Authority (AMF) and the Fund's oversight authority, and if information exchange arrangements have been set up, reporting the management of assets on behalf of third parties*	
Collective investments under French law or AIFs under European law or investment funds under foreign law satisfying the conditions in Article R 214-13 of the French Monetary and Financial Code*	
Investment funds under European or foreign law satisfying the criteria in the General Regulations of the French Financial Markets Authority (Article 412-2-2 of the AMF General Regulations)	
Feeder UCITS or AIFs	
Funds of funds (UCITS or AIF) under French or European law holding more than 10% in UCIs	
Professional investment funds not satisfying the common law criteria above	
Professional specialised investment funds	
Capital investment funds (including risk funds, managed futures funds, private investment funds) and professional capital investment funds	
Real estate funds (OPCI, OPPCI) and similar structures under equivalent foreign law	
Alternative funds of funds	

* These UCITS/AIFs/funds may not themselves hold more than 10% of their assets in UCITS/AIFs/funds.

The UCIs and funds held by the Fund may be managed by Dorval Asset Management or one of the management companies of the BPCE group; in the latter case, diverging ESG/SRI approaches may be adopted.

• Derivative financial instruments:

Based on the managers' expectations of the direction of the equity markets, in order to leverage or protect performance, the Fund may use futures or options traded on organised or regulated markets.

The commitment for derivatives is limited to 100% of the net assets of the Fund, thus increasing its overall exposure to 200% of the net assets.

The Fund will not use total return swaps.



	MA	RKET T	YPE		RI	ISK TYF	ЪЕ		O	PERATI	ON TY	PE
Type of instruments used	Admission to regulated markets	Organised markets	Over-the-counter markets	Equities	Interest rate	Foreign exchange	Credit	Other risk(s)	Hedging	Exposure	Transfer	Other strategy(-ies)
Futures on						•		•				•
Equities	Х	Х		Х					Х	Х		
Interest rate	Х	Х			Х				Х	Х		
Foreign exchange	Х	Х				Х			Х	Х		
Indices	Х	Х		Х	Х	Х			Х	Х		
Options on												
Equities	Х	Х		Х					Х	Х		
Interest rate	Х	Х			Х				Х	Х		
Foreign exchange	Х	Х				Х			Х	Х		
Indices	Х	Х		Х	Х	Х			Х	Х		
Swaps												
Equities												
Interest rate												
Foreign exchange												
Indices												
Foreign exchange forwards												
Currency(-ies)												
Credit derivatives												
Credit default swaps (CDS)												
First-to-default												
First-loss credit default swaps												

• Securities with embedded derivatives and utilisation strategy (certificates, subscription warrants, etc.): On a temporary basis only, if the stocks held issue this type of instrument.



	RISK TYPE			С	PERATI	ON TYP	E		
Type of instruments used	Equities	Interest rate	Foreign exchange	Credit	Other risk(s)	Hedging	Exposure	Transfer	Other strategy(-ies)
Warrants on									
Equities									
Interest rate									
Foreign exchange									
Indices									
Subscription warrants									
Equities	Х					Х	Х		
Interest rate									
Equity link									
Convertible bonds									
Tradeable bonds									
Convertible bonds	Х	Х	Х	Х	Х	Х	Х		
Contingent convertible bonds	Х	Х	Х	Х	Х	Х	Х		
Callable rate products									
Puttable interest rate products									
EMTNs/structured medium-term notes									
Structured medium-term notes									
Structured EMTNs									
Credit-linked notes (CLNs)									
Other (to be specified)									

• Deposits:

These transactions may be used within the limits set out in the regulations to earn interest on cash according to their levels of remuneration in comparison to other money-market products.

• Cash borrowings:

Cash borrowings may not represent more than 10% of the assets and serve, occasionally, to ensure liquidity for holders wishing to redeem their units without penalising the overall management of assets.

- Temporary purchase and sale of securities: None.
- Contracts constituting collateral: None.



• Leverage:

The Fund has a leverage of 2.

Up to 100% of the net assets of the Fund may be leveraged, which may increase its overall exposure to 200% of the net assets.

e. Risk profile

Your money will be mainly invested in financial instruments selected by the Management Company. The Fund's risk profile is compatible with an investment horizon of more than three years. These instruments will be subject to the trends and fluctuations of the financial markets of the eurozone.

The risks to which unitholders are exposed through the Fund are primarily as follows:

Discretionary management risk

Discretionary management is based on anticipating trends in the financial markets. The Fund's performance will depend on the companies selected and the asset allocation defined by the Management Company. There is a risk that the Management Company may not select the best-performing companies.

Capital risk

The Fund is managed on a discretionary basis and does not benefit from any guarantee or protection for the capital invested. A capital loss occurs when a unit is sold at a price that is lower than its purchase price.

Equity risk

The Fund's net asset value may vary upwards or downwards, given that a large proportion of the portfolio is invested in equity markets. Due to its management strategy, the Fund is exposed in particular to small and mid-cap companies which, as a result of their specific characteristics, may have a liquidity risk due to the potentially illiquid nature of their market and fall further than large caps in periods of stress.

Risk related to capitalisation size

The Fund may be exposed to one or more small and mid-cap equity markets. The volume of these securities listed on the stock market is low, so market fluctuations are therefore more pronounced than with large-cap companies. The Fund's net asset value may therefore be affected.

Market risk

The Fund's net asset value may experience volatility caused by the investment of a large portion of the portfolio in the equity markets.

Currency risk

The currency risk is related to exposure, via investments and by trades in futures and options, in a currency other than that of the Fund's valuation. Currency fluctuations with respect to the euro may have a positive or negative effect on the Fund's net asset value.

Unitholders residing in the eurozone may have to bear this currency risk, subject to a limit of 40% of the Fund.

Interest rate risk

Interest rate risk results in a decrease in the net asset value in the event of changes in interest rates. When the modified duration of the Fund portfolio is positive, an increase in interest rates may lead to a fall in the value of the Fund. When the sensitivity is negative, a fall in interest rates may lead to a fall in the value of the Fund.

Credit risk

Credit risk is the risk that an issuer cannot meet its commitments. In the event of a deterioration in the quality of the issuers, such as their rating by the financial rating agencies, the value of the bonds may fall and cause the Fund's net asset value to fall.



• Risk of investing in emerging markets

The Fund may invest up to 10% of its assets in equities from emerging countries in Eastern Europe, Latin America and Asia. Investors are reminded that operating and supervisory conditions in some of the above markets may fall short of the standards prevailing on major international stock markets.

• Risk associated with the use of derivatives

The Fund may experience synthetic exposure to interest rate instruments and/or equity indices up to one times its net assets. The use of derivatives on organised markets may expose the net asset value to variations due to fluctuations in the markets for the underlying assets.

Sustainability risk

This Fund is subject to sustainability risks as defined in Article 2 (22) of Regulation (EU) 2019/2088 on sustainability-related disclosures in the financial services sector (the "SFDR"), for any environmental, social or governance-related event or situation which, if it occurs, could have a significant real or potential negative impact on the value of the investment. The Fund's investment process includes the ESG approach outlined above in order to incorporate sustainability risks into the investment decision or process. The sustainability risk management policy is available on the Management Company's website.

f. Target subscribers and typical investor profiles

The units of this Fund have not been registered under the US Securities Act of 1933. Therefore, they may not be offered or sold, directly or indirectly, for the profit of or on behalf of a "US person", as defined in US Regulation S. Furthermore, the units of this Fund may also not be offered or sold, directly or indirectly, to "US persons" and/or to any entities held by one or more "US persons" as defined by the US Foreign Accounting Tax Compliance Act (FATCA).

Taking into account the provisions of Council Regulation (EU) No. 833/2014, subscription to units of this Fund is prohibited for any Russian or Belarussian national, for any natural person residing in Russia or Belarus, and for any legal person, entity or body incorporated in Russia or Belarus, except for nationals of a member state or any natural person holding a temporary or permanent residence permit in a member state.

Apart from these exceptions, the units of the Fund are defined as:

- R units: Any subscriber
- I units: Strictly reserved for institutional investors or eligible counterparties defined by the Management Company
- N units: Reserved for investors subscribing through distributors or intermediaries
 - subject to national legislation prohibiting any retrocession to distributors (e.g. in the United Kingdom or the Netherlands) or
 - providing:
 - an independent advisory service as defined by the European MiFID II regulation
 - o individual portfolio management services under mandate
- Q units: Reserved for Dorval Asset Management funds or employees of Dorval Asset Management

This Fund is intended for investors seeking capital growth by means of a vehicle invested flexibly in equities and interest rate products, with the goal of outperforming the benchmark index over a minimum period of three years.

The appropriate amount to invest in this Fund depends on each investor's personal situation. To determine this amount, it is appropriate for investors to consider their personal assets, current and future financial needs over the recommended investment period, and the extent to which they are prepared to take risks.



Investors are strongly advised to seek professional advice in order to diversify their investments and determine the proportion of their financial portfolio or assets to be invested in this Fund. Investors are also advised to diversify their investments sufficiently to avoid being exposed exclusively to the risks of one Fund.

g. Recommended minimum investment period

Over three years.

h. Determination and allocation of revenues

The net income for the financial year is equal to the amount of interest, arrears, dividends, premiums and share-outs, directors' fees and all income generated by the securities held in the portfolio of the Fund, plus income generated by temporary cash holdings, less management fees and borrowing costs.

Distributable income corresponds to net income for the period plus retained earnings, plus or minus the balance of any accrued income or deferred expenses for the last financial year.

Distributable sums are fully accumulated each year, with the exception of those subject by law to compulsory distribution.

- R units: Accumulation
- I units: Accumulation
- N units: Accumulation
- Q units: Accumulation

i. Characteristics of units

- Initial net asset value:
 - R units: €100
 - I units: €1,000
 - N units: €100
 - Q units: €100

Units are denominated in euro. They may be decimalised in thousandths of a unit.

- Minimum initial subscription:
 - R units: one thousandth of a unit
 - I units: €500,000
 - N units: one thousandth of a unit
 - Q units: one thousandth of a unit

Minimum subsequent subscription amount: one thousandth of a unit



j. Subscription and redemption procedures

		ounce with the	cubic below.		
D	D	D: NAV calculation day	D+1 business days	D+2 business days	D+2 business days
Clearing of subscription orders before 1:00 p.m. ¹	Clearing of redemption orders before 1:00 p.m. ¹	Execution of the order on D ot the latest	Publication of the net asset value	Settlement of subscriptions	Settlement of redemptions

Orders are executed in accordance with the table below:

¹Unless a specific deadline has been agreed with your financial institution

When sending instructions to marketing agents other than the organisations indicated above, investors must take into account that the cut-off time for clearing imposed by CACEIS Bank applies to the marketing agents. As a result, these marketing agents may apply their own cut-off time, which is earlier than the cut-off time mentioned above, so as to allow them to meet their order transmission deadline with CACEIS Bank.

k. Date and frequency of calculation of the net asset value

The net asset value is calculated every day except for public holidays in France, even if the Paris stock market is open. In this case, as well as in the event that the Paris stock market is closed, it is calculated on the next working day.

It is calculated based on the last known net asset values for UCIs and, for other stocks, based on the last price listed.

It may be obtained from the Management Company and the depositary on the next business day after the NAV calculation day.

l. Gates redemption cap mechanism

The Management Company may use gates under exceptional market circumstances to spread redemption requests over several net asset values, provided that they exceed a certain level, which is determined in an objective way. As a result, the Management Company may not execute all redemption requests centralised at the same net asset value in view of the impact this may have on liquidity management in order to ensure that the management of the Fund is balanced and, as such, that unitholders are treated equally.

The gates system that has been implemented allows redemption requests to be spread out across several net asset values. As specified in Article 3 of the Fund Regulations, as the net asset value is calculated on a daily basis, the Management Company may trigger a redemption cap when a threshold of 5% (redemptions net of subscriptions/last net asset value calculated) of the net assets is reached. The maximum period for applying the redemption cap mechanism covers 20 net asset values over three months.

• Description of how to effectively calculate the redemption cap threshold:

The gates trigger threshold corresponds to the ratio between:

- Net redemptions of subscriptions, i.e. the difference recorded on the same centralisation date between the total amount of redemptions requested and the total amount of subscriptions, calculated by multiplying the number of units by the last net asset value, on the one hand;
- And the net assets of the Fund's last net asset value, on the other hand.

The Fund has R, N, Q and I units. The gates trigger threshold is be the same for all Fund unit classes, including any other unit classes that may be created.

Subscription and redemption transactions, for the same number of units, on the basis of the same net asset value, with the same intermediary and for the same unitholder or beneficial owner ("round-trip transactions") are not subject to gates.



The threshold at which the gates can be triggered is justified by the frequency at which the Fund's net asset value is calculated, its management strategy and the liquidity of the assets it holds. This threshold is specified in the Fund Regulations (Article 3 – Issue and redemption of units).

When redemption requests exceed the gates trigger threshold, the Management Company may decide to honour the redemption requests above the cap and thus partially or entirely execute any orders that could be blocked.

Information for unitholders

If the gates trigger threshold is reached, all Fund unitholders will be informed by any means on the Management Company's website (<u>www.dorval-am.com</u>).

Unitholders whose orders have not been executed will be informed individually as soon as possible.

Processing of orders that have not been executed

Redemption orders will be executed at the same ratio for the Fund's unitholders who have requested a redemption since the last centralisation date. Orders that have not been executed will automatically be carried over to the following net asset value and will not be prioritised over new redemption orders to be executed with the following net asset value.

In any case, redemption orders that are not executed and are automatically carried over cannot be revoked by the Fund unitholders concerned.

• Example to illustrate the mechanism implemented

For example, if net redemption requests represent 10% of the Fund (and the trigger threshold is set at 5% of the net assets), the Management Company may decide to honour the redemption requests for up to 7.5% of the net assets while respecting the equal treatment principle (and will therefore execute 75% of the redemption requests instead of 50% if the 5% cap has been strictly applied).

m. Fees and commissions

• Subscription and redemption fees

Subscription and redemption fees increase the subscription price paid by the investor or reduce the redemption price. The fees charged by the Fund serve to offset the charges it incurs when investing and divesting investors' holdings. Remaining fees are paid back to the Management Company.



Fees charged to the investor, payable at the time of subscription or redemption	Base	R unit rate scale	l unit rate scale	N unit rate scale	Q unit rate scale
Subscription fee not retained by the UCITS	Net asset value × number of units	2% (max.) inc. tax	2% (max.) inc. tax	2% (max.) inc. tax	5% (max.) inc. tax
Subscription fee retained by the UCITS	Net asset value × number of units	Zero	Zero	Zero	Zero
Redemption fee not retained by the UCITS	Net asset value × number of units Number of units	Zero	Zero	Zero	Zero
Redemption fee retained by the UCITS	Net asset value × number of units	Zero	Zero	Zero	Zero

• Operating and management fees

These fees cover all the charges invoiced directly to the Fund, excluding transaction charges. Transaction charges include intermediary fees (e.g. brokerage fees, stock market taxes, etc.) and the transaction fee, if any, that may be charged, particularly by the depositary and the Management Company.

- The following may be charged in addition to the operating and management fees
 - Performance fees. These reward the Management Company when the Fund exceeds its targets. They are therefore charged to the Fund;
 - Transfer fees charged to the Fund.



Fees charged to the UCITS	Base	Rate scale R units	Rate scale I units	Rate scale N units	Rate scale Q units	
Financial management fees	Net assets	1.60% (max.) inc. tax	0.80% (max.) inc. tax	1.30% (max.) inc. tax	0.10% (max.) inc. tax	
Operating expenses and other services*	Net assets	0.20% incl. tax**	0.20% incl. tax**	0.20% incl. tax**	0.20% incl. tax**	
Maximum indirect costs*** (Management charges and subscription fees)	Net assets	Not significant	Not significant	Not significant	Not significant	
Performance fee	Net assets		20% of the positive outperformance above the performance of its benchmark index, when it is established			
Transaction fee accruing to the depositary	Deducted from each	None				
Transaction fee accruing to the Management Company	transaction or operation		Nc	one		

* Operating expenses and other services are as follows: fund registration and listing fees, client and distributor information fees, data fees, depositary fees, legal fees, audit fees, tax fees, etc., fees related to regulatory compliance and regulatory reporting.

** This rate may be levied even if the actual costs are lower. Any breach of this rate is borne by the Management Company.

Research costs within the meaning of Article 314-21 of the French Financial Markets Authority's (AMF) General Regulations may be charged to the UCITS, where these costs are not paid out of the Management Company's own resources.

*** UCI investing less than 20% in other foreign UCITS, AIFs or investment funds.

Definition of the model for calculating the performance fee

The performance fee applicable to a particular unit class is calculated according to an "indexed asset" approach, i.e. a comparison of the Fund's valued assets and its reference assets that serves as the basis for calculating the performance fee.

- The Fund's valued assets are the portion of assets corresponding to a specific unit class, valued in accordance with the rules applicable to the assets and taking into account the actual operating and management fees corresponding to this unit.
- The Fund's reference assets are the assets recorded on the start date of the reference period, adjusted to take into account the same amounts of subscriptions/redemptions applicable to this unit class at each valuation and valued in accordance with the performance of the benchmark index of the Fund.



The benchmark index used to calculate the performance fee is the following composite index: 50% EURO STOXX 50 NR (EUR) calculated with net dividends reinvested (Bloomberg code: SX5T) + 50% compounded €STR (Bloomberg code: OISESTR), at the closing price. It is denominated in euro.

Performance reference period

The reference period corresponds to the period during which the performance of the Fund is measured and compared to that of the benchmark index. It is capped at five years. The Management Company ensures that over a performance period of up to five (5) years, any underperformance of the Fund in relation to the benchmark index is offset before any performance fees become payable.

The start date of the reference period and starting value of the performance reference assets will be reset:

- At the end of the previous financial year if performance fees have been charged for that year;
- Or, failing that, when underperformance has not been compensated for and ceases to be relevant as the five-year period elapses.

For information purposes, the start date of the five-year performance reference period begins on 1 January 2022.

- Definition of the observation period and crystallisation frequency:
 - The observation period corresponds to the financial year, running from 1 January to 31 December.
 - The crystallisation frequency is the frequency at which a provisioned amount is considered definitive and payable.

The performance fee is crystallised (paid) once a year at the end of each financial year according to the calculation methods described below:

- If, during the observation period, the Fund's valued assets are higher than the reference assets above, the variable portion of the management fees will represent up to 20% inclusive of tax of the difference between these two assets, provided that:
 - Deduction of the performance fee does not cause a reduction in the Fund's net asset value; and
 - After the performance fee has been deducted, the Fund's net performance for the year in which the deduction is made does not fall below that of its benchmark index for the same year.
- If, during the observation period, the Fund's valued assets are less than the reference assets, the variable portion of the management fees will be zero.
- If, during the observation period, the Fund's valued assets are higher than the reference assets, this difference will be subject to a provision for variable management fees at the time of the net asset value calculation.

If the opposite is true, any provision made previously will be reduced accordingly.

Reversals must not exceed previous allocations.

This performance fee will only be collected at the end of the accounting period if, over the elapsed period, the Fund's valued assets are greater than the reference assets at the time of the final net asset value for the reference period.

However, the performance fee will be collected only if the Fund outperforms the benchmark index over the reference period and has recorded a positive performance over its financial year.

In the event of redemption, the portion of the provision corresponding to the number of shares redeemed is permanently retained by the Management Company.



• Summary of the different cases where the performance fee is or is not charged

Case	Performance of the Fund	Performance of the index	Configuration	Performance fee charged?
No. 1	Positive	Positive	The Fund outperforms its	YES
No. 2	Positive	Negative	index over the reference period	YES
No. 3	Negative	Negative	(Fund performance > index performance)	NO
No. 4	Positive	Positive	The Fund underperforms its	NO
No. 5	Negative	Positive	index over the reference period	NO
No. 6	Negative	Negative	(Fund performance < index performance)	NO

• Examples of calculating and charging a 20% performance fee

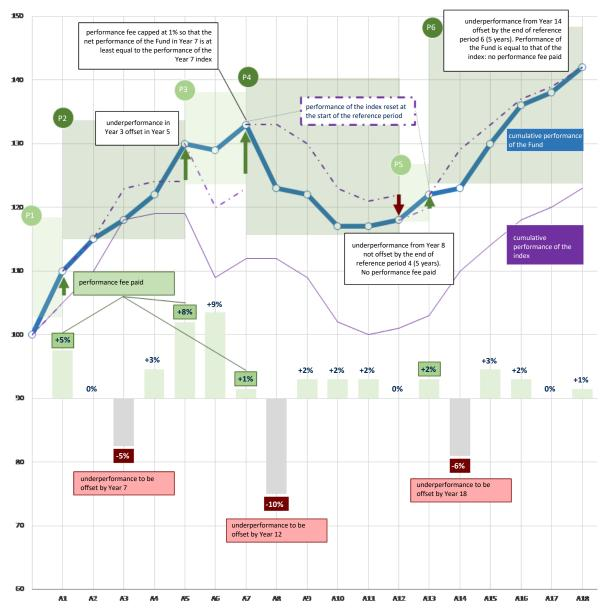
Year no. (year-end date)	Performance of the Fund's assets at year-end	Performance of the reference assets at year-end	Underperformance recorded	Underperformance/ outperformance to be carried over to the following year	Payment of performance fee	Comments
31 December of Year 1	10%	5%	Performance of +5% Calculation: 10% - 5%	Х	Yes (5% × 20%)	End of the first reference period
31 December of Year 2	5%	5%	Net performance of 0% Calculation: 5% - 5%	Х	No	
31 December of Year 3	3%	8%	Underperformance of -5% Calculation: 3% - 8%	-5%	No	Underperformance to be compensated for by Year 7
31 December of Year 4	4%	1%	Performance of +3% Calculation: 4% - 1%	-2% (-5% + 3%)	No	
31 December of Year 5	8%	0%	Performance of +8% Calculation: 8% - 0%	6% (-2% + 8%)	Yes (6% × 20%)	Underperformance from Year 3 rectified – end of the second reference period
31 December of Year 6	-1%	-10%	Performance of +9% Calculation: -1% - (-10%)	+9%	No	
31 December of Year 7	4%	+3%	Performance of +1% Calculation: 4% - 3%	+10% (+1% in Year 7 +9% in Year 6)	Yes (10% × 20%) but capped at 1% so that the net performance of the Fund in Year 7 is at least equal to the performance of the Year 7 index (+3%)	Net performance in Year 7 (+3% = +4% - 20% × 10% - 1%) is positive and at least equals the Year 7 performance of the index (+3%) – end of the third reference period
31 December of Year 8	-10%	+0%	Underperformance of -10% Calculation: -10% - 0%	-10%	No	Underperformance to be compensated for by Year 12
31 December of Year 9	-1%	-3%	Performance of 2% Calculation: -1% - (-3%)	-8% (-10% + 2%)	No	
31 December of Year 10	-5%	-7%	Performance of +2% Calculation: -5% - (-7%)	-6% (-8% + 2%)	No	



Year no. (year-end date)	Performance of the Fund's assets at year-end	Performance of the reference assets at year-end	Underperformance recorded	Underperformance/ outperformance to be carried over to the following year	Payment of performance fee	Comments
31 December of Year 11	0%	-2%	Performance of +2% Calculation: 0% - (-2%)	-4% (-6% + 2%)	No	
31 December of Year 12	1%	1%	Net performance of +0% Calculation: 1% - 1%	-4% (-4% + 0%)	No	The underperformance (-10%) from Year 8 was not offset for (-4%) at the end of the five-year period. It is therefore discarded – end of the fourth reference period
31 December of Year 13	4%	2%	Performance of +2% Calculation: 4% - 2%	No	Yes (2% × 20%)	End of the fifth reference period
31 December of Year 14	1%	7%	Underperformance of -6% Calculation: 1% - 7%	-6%	No	Underperformance to be compensated for by Year 18
31 December of Year 15	7%	4%	Performance of +3% Calculation: 7% - 4%	-3% (-6% + 3%)	No	
31 December of Year 16	6%	4%	Performance of +2% Calculation: 6% - 4%	-1% (-3% + 2%)	No	
31 December of Year 17	2%	2%	Net performance of 0% Calculation: 2% - 2%	-1% (-1% + 0%)	No	
31 December of Year 18	4%	3%	Performance of +1% Calculation: 4% - 3%	0% (-1% + 1%)	No	The residual underperformance (-6%) from Year 14 was offset at the end of the five- year period. During this period, with the performance of the Fund equal to that of the index, no performance fee was paid – end of the sixth reference period







• Method for calculating and distributing fees for temporary purchases and sales of securities

The remuneration received, where applicable, from temporary purchases and sales of securities and from any equivalent transaction under foreign law is paid to the Fund in full.

Commission in kind

Dorval Asset Management does not collect, either on its own behalf or on behalf of third parties, any commission in kind as defined in the General Regulations of the French Financial Markets Authority (AMF). Investors are invited to refer to the Fund's annual report for further information.



• Selection of intermediaries

We have a rigorous selection process for brokers and financial intermediaries. They are selected from among reputable financial intermediaries on the basis of multiple criteria related to the provision of research services (fundamental financial analysis, company information, value added by partners, solid basis for recommendations, etc.) or execution services (access to market information, transaction costs, execution prices, good transaction settlement practices, etc.).

 Investors are invited to refer to the Fund's annual report for further information. The financial intermediary selection procedure is available on Dorval Asset Management's website at http://www.dorval-am.com/en_FR/statutory-informations.

IV. COMMERCIAL INFORMATION

• Circulation of Fund information:

The latest annual report and the breakdown of assets will be sent to unitholders within eight business days of receipt of a written request addressed to: Dorval Asset Management, 1 rue de Gramont, 75002 Paris, France.

The information relating to environmental, social and governance (ESG) criteria taken into account by the Management Company for its range of funds is available on the website www.dorval-am.com and is included in the annual report of funds that take these criteria into account.

The French Financial Markets Authority's (AMF) website www.amf-france.org contains additional information on the list of regulatory documents and all the provisions relating to investor protection.

All subscription and redemption requests relating to the Fund are centralised by the depositary under the authority of the Management Company: CACEIS Bank, a French public limited company (société anonyme), 89-91 rue Gabriel Péri, 92120 Montrouge, France.

• Date of publication of the prospectus: 30 September 2023

V. INVESTMENT RULES

The Fund is subject to the legal investment rules applicable to UCITS governed by European Directive 2009/65/EC investing up to 10% of their assets in units or shares of UCITS.

VI. OVERALL RISK

The overall risk ratio of this Fund is determined using the commitment method.



VII. ASSET VALUATION AND ACCOUNTING RULES

- **Revenue recognition:** The Fund records its revenue using the coupon accrued method.
- Recognition of investments and divestments in the portfolio: Investments and divestments in the Fund's portfolio are recognised excluding trading fees.
- Valuation methods: At each valuation, the Fund's assets are valued using the following principles:
 - Shares, bonds and equivalent listed securities (French and foreign stocks):
 - They are assessed at their stock market price. The stock market price used depends on the market where the security is listed:
 - European listing markets: last market price of the day;
 - Asian listing markets: last market price of the day;
 - Australian listing markets: last market price of the day;
 - North American listing markets: last market price of the previous day;
 - South American listing markets: last market price of the previous day.

In the event that a stock is not listed at approximately 2:00 p.m., the final stock market price of the previous day is used.

• UCITS securities in the portfolio:

Valuation is based on the last known net asset value.

- Negotiable debt securities:
 - Negotiable debt securities with a residual maturity of less than three months at the time of acquisition, are valued on a straight-line basis
 - Negotiable debt securities acquired with a residual maturity of more than three months are valued:
 - At market value up to three months and one day prior to maturity
 - The difference between the market value recorded three months and one day prior to maturity and the redemption value is calculated on a straight-line basis over the last three months.
 - Rule concerning the market value selected:
 - Securities with a maturity ranging between three months and one year:
 - Negotiable debt securities traded in large volumes: an actuarial method is applied and the rate of return used is that recorded every day on the market.
 - Other negotiable debt securities: a proportional method is applied and the rate of return used is the EURIBOR rate for an equivalent term, adjusted, where applicable, by a margin representing the intrinsic characteristics of the issuer.
 - Securities with a maturity exceeding one year: application of an actuarial method:
 - For negotiable debt securities traded in large volumes, the rate of return used is the one recorded every day on the market.
 - Other negotiable debt securities: application of a yield curve possibly corrected by a margin calculated according to the characteristics of the security (of the issuer).
- Futures and options transactions:
 - Futures contracts:

Futures contracts are valued at their market value.

Market prices used to value futures contracts are in line with those of their underlying securities. They vary depending on the market where the contracts are listed.

- Futures contracts listed on European Markets: daily clearing price of the net asset value
- Futures contracts listed on Asian Markets: daily clearing price of the net asset value
- Futures contracts listed on Australian Markets: daily clearing price of the net asset value
- Futures contracts listed on North American Markets: daily clearing price of the net asset value



- Futures contracts listed on South American Markets: daily clearing price of the net asset value
- o Options:
 - The options in the portfolio are valued:
 - At their clearing price
 - Or, failing that, at the closing price
 - The closing prices are those of the day of the net asset value or, if they are
 - unavailable, those of the previous day.
- o Swaps:
 - Swaps with a maturity of less than three months are not valued.
 - Swaps with a maturity exceeding three months are valued at market price.
 - When the swap contract is backed by clearly identified securities (quality and maturity), these two elements are stated.
- Forward currency contracts:

These are hedging transactions on stocks in the portfolio denominated in a currency other than that of the UCITS' accounting currency, by means of a foreign currency loan in the same currency and for the same amount. Currency futures are valued according to the yield curve for lenders/borrowers of the currency.

- Off-balance sheet valuation method:
 - Futures contracts are appraised at market value. It is equal to the price (or the estimate, if the transaction is carried out over the counter) multiplied by the number of contracts, multiplied by the par value.
 - Options transactions are appraised at market value, which involves translating the option into its underlying equivalent. This translation consists of multiplying the number of options by a delta. The delta is calculated using a mathematical model (Black–Scholes model) with the following parameters: the price of the underlying option, the time to maturity, the short-term interest rate, the exercise price of the option and the volatility of the underlying option.
 - Dividend swaps against changes in performance are shown at nominal value plus the valuation difference at the end of the financial year.
 - Asset-backed or non-backed swaps are recorded off balance sheet:
 - For swaps with a maturity of less than three months: at nominal value, plus or minus the interest differential
 - For swaps with a maturity exceeding three months:
 - Fixed rate/floating rate: valuation of the fixed-rate leg at market price
 - Floating rate/fixed rate: valuation of the floating-rate leg at market price

VIII. REMUNERATION

Details of the Management Company's remuneration policy are available at <u>www.dorval-am.com</u>.



Dorval Convictions

Pre-contractual disclosure for the financial products referred to in Article 8, paragraphs 1, 2 and 2a, of Regulation (EU) 2019/2088 and Article 6, first paragraph, of Regulation (EU) 2020/852

Sustainable investment

means an investment in an economic activity that contributes to an environmental or social objective, provided that the investment does not significantly harm any environmental or social objective and that the investee companies follow good governance practices.

The EU Taxonomy is a classification system laid down in Regulation (EU) 2020/852, establishing a list of environmentally sustainable economic activities. That Regulation does not include a list of socially sustainable economic activities. Sustainable investments with an environmental objective might be aligned with the Taxonomy or not.



0

Sustainability indicators measure how the environmental or social characteristics promoted by the financial product are attained.

Environmental and/or social characteristics

Does this financial product have a sustainable investment objective?	
Ves	●● X No
It will make a minimum of sustainable investments with an environmental objective:%	X It promotes Environmental/Social (E/S) characteristics and while it does not have as its objective a sustainable investment, it will have a minimum proportion of 20% of sustainable investments
in economic activities that qualify as environmentally sustainable under the EU Taxonomy	 with an environmental objective in economic activities that qualify as environmentally sustainable under the EU Taxonomy
in economic activities that do not qualify as environmentally sustainable under the EU Taxonomy	 with an environmental objective in economic activities that do not qualify as environmentally sustainable under the EU Taxonomy with a social objective
It will make a minimum of sustainable investments with a social objective:%	It promotes E/S characteristics, but will not make any sustainable investments

What environmental and/or social characteristics are promoted by this financial product?

The Fund promotes environmental or social characteristics, but does not have as its objective sustainable investment. However, the Fund aims to invest at least 20% of its net assets in sustainable investments⁸.

What sustainability indicators are used to measure the attainment of each of the environmental or social characteristics promoted by this financial product?

The Fund's investment strategy should lead to outperformance in the following two non-financial indicators:

- **Signatories of the UN Global Compact:** the percentage of companies that have signed the UN Global Compact, weighted according to the size of the companies within the scope of study.
- Integration of CSR criteria into the remuneration of executives: the percentage of companies that integrate non-financial criteria into the remuneration of executives, weighted according to the size of the companies within the scope of study.

⁸ Dorval Asset Management's definition of sustainable investment is available on its website at <u>https://www.dorval-am.com/uploads/Sustainable_investment_within_the_meaning_of_Article_2_17_of_the_SFDR_c8131d5b5f.pdf</u>



However, the non-financial performance of the Fund will be assessed through the publication of additional indicators in the following areas: environmental, social and governance (Fund result versus investment universe result):

- Carbon intensity (tCO₂e/\$m of turnover): the quantity in tonnes of Scope 1⁹ and 2¹⁰ carbon emissions (direct emissions) per million dollars of turnover, weighted according to the size of the companies within the scope of study. This indicator does not take into account Scope 3¹¹ (indirect emissions).
- **Carbon emission reduction objectives:** the percentage of companies with a quantitative and explicit objective to reduce their carbon emissions, weighted according to the size of the companies within the scope of study.
- **Promotion of diversity:** the percentage of companies that have implemented actions to develop diversity within their workforce, weighted according to the size of the companies within the scope of study.
- **Independence rate of the Board of Directors:** the percentage of members of the Board of Directors complying with the MSCI independence criteria, weighted according to the size of the companies within the scope of study.
- **ESG rating:** through the non-financial rating defined by the internal methodology developed by **Dorval Asset Management**, weighted according to the size of the companies within the scope of study.

These indicators are based on data from our partners MSCI, Ethifinance (GAIA), ISS and Bloomberg and on internal research data.

The investment process takes into account these different indicators in the selection of stocks and the construction of the portfolio. These different indicators are directly integrated into the non-financial rating of companies. This rating represents 30% of the final rating of a stock, directly influencing the selection and weighting of stocks and thus the construction of the portfolio. These criteria also provide the basis for engagement and shareholder dialogue in the companies in which the Fund invests.

What are the objectives of the sustainable investments that the financial product partially intends to make and how does the sustainable investment contribute to such objectives?

As a long-term investor, **Dorval Asset Management** is convinced of the importance of asset management in channelling financial savings towards a more responsible and sustainable economy. Our commitment to this transition encourages and influences stakeholders in the real economy to adapt their environmental, social and governance practices. Our status as a responsible investor commits us to our clients and partners but also to the companies in which we invest.

At the heart of the investment strategy and management process, the Management Company's Socially Responsible Investment (SRI) Policy defines the environmental and social characteristics promoted by the Fund.

As well as excluding companies that do not comply with the internal exclusion policy and/or are extremely controversial, the implementation of **Dorval Asset Management's** SRI Policy results in a non-financial rating being assigned to all stocks in the investment universe. Each stock is assessed for the individual E (Environment), S (Social) and G (Governance) pillars and receives a combined ESG rating. The nonfinancial rating accounts for 30% of each stock's overall rating, which determines their eligibility for and maximum weight in the Fund's assets.

Scope 1 emissions are emissions generated directly by the company and its activities Scope 2 emissions are emissions generated indirectly by the company as a result of it

Scope 2 emissions are emissions generated indirectly by the company as a result of its energy consumption

¹¹ Scope 3 emissions are emissions generated indirectlý dúring the various stages of the product's life cycle (supply, transport, use, end of life, etc.)



As such, the requirements of **Dorval Asset Management's** non-financial policy in relation to the environment (climate issues, biodiversity, water stress, etc.), society (human capital, safety, health, etc.) and good governance (diversity, fairness, respect for minority shareholders, accounting and tax transparency, etc.) help to encourage the selection of stocks issued by the most virtuous companies according to the environmental and social characteristics promoted by the Fund. These requirements are also supported by the Fund's SRI label and associated audits.

How do the sustainable investments that the financial product partially intends to make, not cause significant harm to any environmental or social sustainable investment objective?

The definition of sustainable investment used by **Dorval Asset Management** is based on the criteria relating to (i) issuers' exposure to sectors or activities that may be considered significantly harmful to the environment and/or the company, and (ii) serious environmental or social controversies¹².

In order for an investment to be classed as sustainable, each of the criteria relating to this DNSH ("do no significant harm") analysis must be met.

How have the indicators for adverse impacts on sustainability factors been taken into account?

All stocks in the investment universe are valued in terms of the principal adverse impacts (PAIs). Up to 14 environmental (9) and social (5) indicators are integrated into **Dorval Asset Management's** proprietary non-financial rating methodology. Each of the available indicators showing a negative impact adversely affects the non-financial rating on the E and S pillars, as well as the combined ESG rating.

This rating system, reinforced by **Dorval Asset Management's** exclusion and controversy management policies, helps to retain only those stocks considered to be the most virtuous¹³ in terms of their environmental and social characteristics, within the investment scope.

How are the sustainable investments aligned with the OECD Guidelines for Multinational Enterprises and the UN Guiding Principles on Business and Human Rights? Details:

The strict exclusion¹ and controversy management¹ policies ensure that investments are in line with the OECD Guidelines for Multinational Enterprises and the UN Guiding Principles on Business and Human Rights. In practice, any companies that are deemed to be non-compliant with these principles based on the data used are excluded from the investment scope.

The EU Taxonomy sets out a "do no significant harm" principle by which Taxonomy-aligned investments should not significantly harm EU Taxonomy objectives and is accompanied by specific EU criteria.

The "do no significant harm" principle applies only to those investments underlying the financial product that take into account the EU criteria for environmentally sustainable economic activities. The investments underlying the remaining portion of this financial product do not take into account the EU criteria for environmentally sustainable economic activities.

impacts are the most significant negative impacts that of investment decisions on sustainability factors relating to environmental, social and employee matters, respect for human rights, anti-corruption and anti-bribery matters

¹² Dorval Asset Management's definition of sustainable investment is available on its website at https://www.dorval-

am.com/uploads/Sustainable_investment_within_the_meaning_of_Article_2_17_of_the_SFDR_c8131d5b5f.pdf

According to the proprietary methodology of Dorval Asset Management





Does this financial product consider principal adverse impacts on sustainability factors?

X Yes

The Management Company takes into account principal adverse impacts (PAIs) on sustainability factors in the management of the Fund by applying its SRI and sector exclusion policy and/or the other pillars of its responsible investment approach. These are detailed in the Management Company's statement on transparency with respect to adverse sustainability impacts (the "PAI Statement"). The proprietary ESG rating methodology takes into account the principal adverse impacts via a bonus/malus system to influence investment decisions.

No

What investment strategy does this financial product follow?

Awarded the "SRI" label and eligible for the French equity savings plan (PEA), Dorval Convictions is a flexible fund whose equity component can fluctuate between 0 and 100% in equities. The investment process consists of four stages: determination of the level of exposure to French and European equities, identification of investment themes, allocation by market capitalisation and individual company selection. The remainder of the portfolio is invested in money-market products and interest rate products, to seek to safeguard capital and reduce overall portfolio volatility. The Fund does not aim to replicate this benchmark index and may therefore deviate significantly from it (see also the Fund's prospectus).

What are the binding elements of the investment strategy used to select the investments to attain each of the environmental or social characteristics promoted by this financial product?

The binding elements of the investment strategy can be outlined in three points:

 The Fund's ESG analysis must cover at least 90% of the portion of the assets made up of securities eligible for our SRI analysis (equity and debt securities issued by private and public issuers).

The non-financial rating (between 0 and 100, 100 being the best rating) is established on each of the three pillars; E, S and G. Issuers with an environmental or social rating of less than 10 or a governance rating of less than 30 are excluded, as are all issuers with an overall non-financial rating of less than 40.

• Restrictions on the investment universe with a minimum selectivity rate of 20% as required by the SRI label.

The definition of the investment universe of eligible equity is based on compliance with the following non-financial key principles:

- Exclusion of companies that violate Dorval Asset Management's Exclusion Policy
- Exclusion of companies with controversial practices (including non-compliance with the UN Global Compact principles) in line with **Dorval Asset Management's** Controversy Management Policy
- Exclusion of companies below the minimum amounts set in the prospectus



0

The **investment strategy** guides investment decisions based on factors such as investment objectives and risk tolerance.



Commitments regarding the non-financial objectives that the Fund aims to outperform.

The Fund's investment strategy must lead to outperformance with regard to the two non-financial indicators previously defined (see "What sustainability indicators are used to measure the attainment of each of the environmental or social characteristics promoted by this financial product?") These indicators are based on data from our partner MSCI and on internal research data.

What is the committed minimum rate to reduce the scope of the investments considered prior to the application of that investment strategy?

Awarded the SRI label, the Fund has chosen a selective approach with a 20% reduction of its ESG investable universe compared with the initial investment universe (i.e. elimination of 20% of the worst-performing stocks).

What policy has been implemented to assess the good governance practices of the companies in which the financial product invests?

Since 2004, **Dorval Asset Management** has favoured an approach based on shareholder dialogue through pragmatic, collaborative procedures facilitated by our shareholding – which **Dorval Asset Management's** voting policy supports – and by our regular meetings with companies.

Within our "DRIVERS" rating methodology, the Management Company places particular emphasis on the following governance challenges:

Governance challenges

 Compliance with the basic principles of corporate governance (quality of the Board of Directors – diversity, independence, skills, representation –, alignment of interests with shareholders, capital structure, respect for minority shareholders, quality of financial reporting and accounting)
 Anti-corruption and business ethics

Dorval Asset Management's SRI strategy is also structured around a shareholder engagement policy, which reflects our desire to implement actions aimed at improving corporate practices in the E (environmental challenges), S (social challenges) and G (governance challenges) areas. This policy is based on two main pillars:

Individual engagement

Dorval Asset Management has regular discussions with the management bodies of the companies held in the Fund concerning their inclusion of ESG criteria.

In parallel with this regular dialogue, **Dorval Asset Management** undertakes its role as a shareholder to support (or oppose) resolutions in line (or in contradiction) with its voting policy. This proprietary policy is a key element of our Shareholder Engagement Policy and reflects **Dorval Asset Management's** expectation that the companies in which we invest take into account sustainability risks. It is characterised by a number of core principles:

- o Independence of the Board of Directors
- Diversity of the Board of Directors
- High attendance rate on the Board of Directors
- Independence of key Board committees
- Powers of the Audit Committee
- o The appointment and remuneration of the statutory auditors

Taking into account environmental and social risks and challenges is an integral part of good corporate management that can create value in the long term. **Dorval Asset Management** therefore encourages companies to improve their practices in that regard and to document them clearly and regularly. **Dorval Asset Management** will systematically support resolutions in favour of the publication of information concerning the consideration of environmental, social and governance issues in the company's strategic and financial communications.

Good governance

practices include sound management structures, employee relations, remuneration of staff and tax compliance.



On behalf of the funds it manages (shareholders of the company in question) and having responsibility towards the unitholders of those funds, **Dorval Asset Management** thus considers dialogue with the company's management bodies as the starting point for its individual engagement policy. The environmental, social and governance indicators set out above and reported in the Fund's non-financial and climate reports reflect **Dorval Asset Management's** SRI philosophy and the main nonfinancial expectations that we hope to see in the companies in which we invest. As such, these indicators provide a basis for year-round discussion and shareholder dialogue with those companies and allow us to launch targeted campaigns on a specific non-financial "theme".

Collaborative engagement

In addition to its individual engagement, **Dorval Asset Management** is committed to working with major players in the French and international financial markets and advocating sustainable finance alongside other shareholders of the companies in its portfolio.





Asset allocation describes the share of investments in specific assets.

Taxonomy-aligned activities are expressed as a share of:

- turnover, reflecting the share of revenue from green activities of investee companies;
- capital expenditure (CapEx) showing the green investments made by investee companies, e.g. for a transition to a green economy;
- operational expenditure (OpEx) reflecting green operational activities of investee companies.

What is the asset allocation planned for this financial product?

At least 90% of the securities and instruments of the UCI are subject to ESG analysis and are therefore aligned with the environmental or social characteristics promoted, in accordance with the binding elements of the investment strategy. In addition, and as indicated in the table below, the Fund undertakes to hold a minimum of 20% in sustainable investments.



#1 Aligned with E/S characteristics includes the investments of the financial product used to attain the environmental or social characteristics promoted by the financial product.

#2 Other includes the remaining investments of the financial product which are neither aligned with the environmental or social characteristics, nor are qualified as sustainable investments.

The category **#1 Aligned with E/S characteristics** covers:

- The sub-category **#1A Sustainable** covers sustainable investments with environmental or social objectives;
- The sub-category **#1B Other E/S characteristics** covers investments aligned with the environmental or social characteristics that do not qualify as sustainable investments.

How does the use of derivatives attain the environmental or social characteristics promoted by the financial product?

Dorval Asset Management's funds are authorised to use derivatives exclusively under the conditions and commitment limits set out in the prospectus.

Depending on the managers' market expectations, the Fund may use futures or options, traded solely on organised or regulated markets, to:

- Hedge or expose the portfolio to equity risk, with an equity exposure limit of 100% of the net assets of the Fund;
- Hedge the portfolio against currency risk.

The commitment for derivatives is limited to 100% of the net assets of the Fund, thus increasing its overall exposure to 200% of the net assets.

To achieve the management objective, the Fund may invest in derivative financial instruments for the purpose of hedging or exposure to equity risk, interest rate/credit risk as well as currency risk (linked to the holding of assets denominated in foreign currencies). Funds will not use total return swaps.

However, the use of derivatives is consistent with the Fund's SRI Policy and the SRI label, as they cannot be used to gain indirect exposure or underexposure to securities that are incompatible with the Fund's SRI Policy.

In short, derivatives do not/should not play a role in the Fund's non-financial objectives.





0

To comply with the EU Taxonomy, the criteria for **fossil gas** include limitations on emissions and switching to renewable power or lowcarbon fuels by the end of 2035. For **nuclear energy**, the criteria include comprehensive safety and waste management rules.

Enabling activities

directly enable other activities to make a substantial contribution to an environmental objective.

Transitional activities

are activities for which low-carbon alternatives are not yet available and among others have greenhouse gas emission levels corresponding to the best performance.

To what minimum extent are sustainable investments with an environmental objective aligned with the EU Taxonomy?

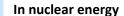
Based on currently available data, the Fund cannot commit to a minimum share of investments in transitional and enabling activities.

Does the financial product invest in fossil gas and/or nuclear energy-related activities that comply with the EU Taxonomy¹⁴?

As indicated below, the Fund does not undertake to make investments in fossil fuel and/or nuclear energy-related activities that comply with the Taxonomy. As part of its investment strategy, however, the Fund may invest in companies that are active in these sectors. These investments may or may not fall in alignment with the Taxonomy.

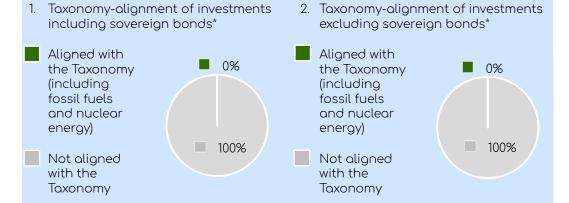


In fossil gas



X No

The two graphs below show in green the minimum percentage of investments that are aligned with the EU Taxonomy. As there is no appropriate methodology to determine the Taxonomy alignment of sovereign bonds^{*}, the first graph shows the Taxonomy alignment in relation to all the investments of the financial product including sovereign bonds, while the second graph shows the Taxonomy alignment only in relation to the investments of the financial product other than sovereign bonds.



* For the purpose of these graphs, "sovereign bonds" consist of all sovereign exposures.

What is the minimum share of investments in transitional and enabling activities?

Based on currently available data, the Fund cannot commit to a minimum share of investments in transitional and enabling activities.

¹⁴ Fossil gas and/or nuclear energy-related activities will only comply with the EU Taxonomy where they contribute to limiting climate change ("climate change mitigation") and do not significantly harm any EU Taxonomy objective - see explanatory note in the left-hand margin. The full criteria for fossil gas and nuclear energy economic activities that comply with the EU Taxonomy are laid down in Commission Delegated Regulation (EU) 2022/1214.



What is the minimum share of sustainable investments with an environmental objective that are not aligned with the EU Taxonomy?

The Fund's management strategy aims to invest at least 20% of its assets in sustainable investments with an environmental objective without the Management Company being able to commit at present to a non-zero minimum percentage of

are sustainable

Taxonomy.

investments with an environmental objective that **do not take into account the criteria** for environmentally sustainable economic activities under the EU



What is the minimum share of socially sustainable investments?

alignment with the Taxonomy, taking into account the currently available data.

The Fund does not have a minimum share of sustainable investments with a social objective.

What investments are included under "#2 Other", what is their purpose and are there any minimum environmental or social safeguards?

Investments in the "#2 Other" category may only represent a maximum of 10% of the Fund's assets. The 10% of assets (excluding cash) that may not be subject to SRI analysis correspond, on the one hand, to UCIs managed by entities other than **Dorval Asset Management** and for which there may be a disparity in the ESG/ISR approaches assumed and, on the other hand, to temporarily unrated securities. The Fund may indeed invest in issuers that might, on a temporary basis, not be rated, in particular in the context of an IPO. Nevertheless, these issuers are affected by the application of exclusion, controversy management and shareholder engagement policies.

Is a specific index designated as a reference benchmark to determine whether this financial product is aligned with the environmental and/or social characteristics that it promotes?

The benchmark index does not evaluate or include its components on the basis of environmental and/or social characteristics and therefore does not align with the ESG characteristics promoted by the Fund.

How is the reference benchmark continuously aligned with each of the environmental or social characteristics promoted by the financial product?

Not applicable

How is the alignment of the investment strategy with the methodology of the index ensured on a continuous basis?

Not applicable

- How does the designated index differ from a relevant broad market index? Not applicable
- Where can the methodology used for the calculation of the designated index be found?

Not applicable

Where can I find more product-specific information online?

More product-specific information can be found on the website: <u>https://www.dorval-am.com/en_FR/fonds/dorval-convictions/</u>



Reference benchmarks are indexes to measure whether the financial product attains the environmental or social characteristics that they promote.

